

Panic and emergency exit devices





All ISEO panic and emergency exit devices with antibacterial coating AntiGerm have obtained the volountary certification ICIM 021AW/0



In line with its attention to safety, ISEO has decided to add this measure to a device which is always present in public environments and in all those places where hygiene and healthcare is a basic requirement: hospitals, clinics, treatment homes, but also child care centres and nursery schools.

Therefore, the panic function is enriched with the antibacterial protection, AntiGerm\*, whose performance is certified by Padova University Molecular Medicine Department.

The antibacterial treatment action is permanent and does not require special maintenance. The constant release of silver ions ensures top efficiency throughout the product life, even in case of surface scratches.

\*Antibacterical protection for panic exit devices and accessories (except for Stainless steel/PVD finishes).



## Pad

Emergency exit devices with pushing plate





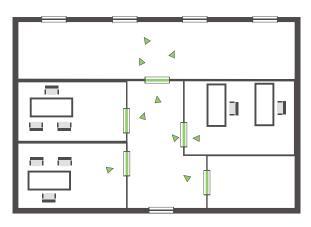
## **Standard**

## EN 179:2008

Emergency exit devices in compliance with standard EN 179 are conceived to be used where there is a very low probability for panic situations to happen, people are aware of the use of the emergency exit device and qualified for it.

The aim of the standard requirements is mainly to ensure a reliable and safe evacuation through a door making use of the minimum effort, even though a prior knowledge of the door device might be necessary.











## Pad: how to read the marking EN 179:2008

Not suitable for use on fire/smoke doors	3	7	6	0	1	4	4	2	В	Α
Suitable for use on fire/smoke doors	3	7	6	В	1	4	4	2	В	A
	of use		ş	y for use on «e resistant doors	safety	resistance	security	ojection	bar operation	door application
	Category	Durability	Door mass	Suitability for fire/smoke	People's	Corrosion	Goods' se	Bar proje	Type of ba	Field of do

Category of use. There is only one category which refers to a high frequency of use where there is little incentive to exercise care, i. e. where there is a chance of an accident and misuse.

Durability. There are two grades of durability:

grade 6 = 100,000 operations

grade 7 = 200,000 operations

Door mass. There are three door mass categories:

grade 5 = up to 100 kg

grade 6 = up to 200 kg

grade 7 = over 200 kg

Suitability for use on fire/smoke resistant doors. There are three fire/smoke resistance categories:

grade 0 = not suitable for fire/smoke resistant doors

grade A = suitable for smoke resistant doors

grade B = suitable for fire/smoke resistant doors

**People's safety.** All mergency exit devices have a critical safety function: only top grade is identified for the purposes of this European standard.

Corrosion resistance. There are two categories as per prEN1670:

grade 3 = 96 h (high resistance)

grade 4 = 240 h (very high resistance)

Goods' security. There are four categories:

grade 2 = durability 1000 N

grade 3 = durability 2000 N

grade 4 = durability 3000 N

grade 5 = durability 5000 N

Projection of bar. There are two categories:

grade 1 = bar projection up to mm 150 (large projection)

grade 2 = bar projection up to mm 100 (standard projection)

**Type of bar operation.** There are 2 types of operations:

A = emergency exit device with "lever handle" operation

B = emergency exit device with "push pad" operation

Field of door application. There are four categories:

A = outwardly opening single exit door, double exit door: active or inactive leaf

B = outwardly opening single exit door only

C = outwardly opening double exit door: inactive leaf only

D = inwardly opening single exit door only.

For further information please refer to EN179:2008 standard.





#### **Warning**

#### The field of application of these panic exit devices is limited to following:

Maximum door mass	Maximum door heigth	Maximum door width	Temperature interval
200 Kg	2520 mm	1320 mm	-10°C +60°C

The limits indicated above are identified by EN1125 standard. ISEO Serrature declares that the performances of the devices and their accessories are in compliance with the requirements of the standard, for doors with mass max. 200 kg, heigh max. 3400 mm and width max. 1320 mm..

The door leavers and frames must be made of a material with sufficient rigidity to ensure that any distortions that occur during use can not exceed 5 mm in any position. The device must be fitted to the door leaf using materials that guarantee a tensile strength for each screw of >1,5KN.

#### **Products certifications**

Iseo Serrature has been awarded by Warrington Certification Limited (WCL) the certificate of conformity with EN 179:2008 standard allowing to apply the CE mark on panic exit devices, compulsory from 01/04/2003. Idea panic exit devices have already obtained the Voluntary Product Certification by an independent organisation, ICIM, as provided for in EN 179:2008.

The ICIM voluntary certification establishes stricter requirements than the CE mark.

All the updated certificates can be downloaded from our web site: www.iseoserrature.it

Example of product certification.





# **Emergency exit** devices









Code

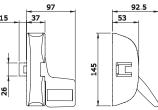
Min. ord.
Multiple
package
Single
package
Status











Emergency exit device "Pad" operated by means of PUSHING PLATE,

FOR FIRE RESISTANT DOORS WITH MODULAR LOCKING, reversible.

Prearranged for double and triple lateral locking. **SELF-LOCKING STEEL LATCH**,

keep 94100110. Nylon fixing spacer. Templates.

Assembly instructions. Fixing screws.

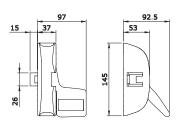
#### Can be used in conjuction with:

External control 9401\* - External cylinder 859000857/9

Electric striker 56800\*0 - Keeps 94100\*

Painted grey	9464000305	D	1	- 1	YES
Painted white	9464000405	D	1	- 1	YES
Painted black	9464000504	С	1	- 1	YES





Emergency exit device "Pad" operated by means of PUSHING PLATE, LATERAL LOCKING, reversible.

kep 94100110. Nylon fixing spacer. Templates.

Assembly instructions. Fixing screws.

#### Can be used in conjuction with:

External control 9401\* - External cylinder 859000857/9

Electric striker 56800\*0 - Keeps 94100\*

ZAMAK LATCH WITHOUT SELF-LOCKING FUNCTION. Painted grey	9461000305	В	1	- 1	YES
ZAMAK LATCH WITHOUT SELF-LOCKING FUNCTION. Painted white	9461000405	D	1	- 1	YES
SELF-LOCKING STEEL LATCH. Painted black for FIRE RESISTANT DOORS	9461000504	D	1	- 1	. YES

## **Emergency exit** devices









Min. ord.
Multiple
package
Single
package
Status



## **Pad**



Emergency exit device "Pad" operated by means of PUSHING PLATE

for **FIRE RESISTANT DOORS WITH DOUBLE VERTICAL LOCKING**, reversible.

Rods and covers for a maximum heigth of mm 2265. Self-locking latchbolts. Nylon fixing spacer. Top and bottom keeps with spacers mm 1-2-3. Templates. Assembly instructions. Fixing screws.

#### Can be used in conjuction with:

External control 9401\*

External cylinder 859000857/9

Rods and covers 9410030\* for doors mm 3400.

Keeps 94100\*

Kit of thermoexpanding gaskets 94000030

Painted grey		9462020304	В	1	-	1	YES
Painted white	<del>)</del>	9462020404	С	1	-	1	YES
Painted black	(	9462020504	Α	1	-	1	YES

## **Emergency exit** devices









Min. ord.
Multiple
package
Single
package
Status



## **Pad**



Emergency exit device "Pad" operated by means of PUSHING PLATE

for FIRE RESISTANT DOORS WITH TRIPLE VERTICAL LOCKING, reversible.

Rods and covers for a maximum heigth of mm 2265. Self-locking latchbolts.

Nylon fixing spacer. Lateral, top and bottom keeps with spacers mm 1-2-3. Templates.

Assembly instructions. Fixing screws.

#### Can be used in conjuction with:

External control 9401\*

External cylinder 859000857/9

Rods and covers 9410030\* for doors mm 3400.

Keeps 94100\*

Kit of thermoexpanding gaskets 94000030

Painted grey	9463020304	В	1	_	1	YES
Painted white	0.000=000:	С	1	-	1	YES
Painted black	9463020504	В	1	-	1	YES







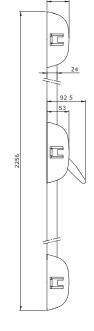


Min. ord.
Multiple
package
Single
package
Status



## **Pad**





Emergency exit device "Pad" operated by means of PUSHING PLATE

for FIRE RESISTANT DOORS WITH TRIPLE HORIZONTAL LOCKING, reversible.

Rods and covers for a maximum heigth of mm 2265. Self-locking latchbolts.

Nylon fixing spacer. Lateral, top and bottom keeps with spacers mm 1-2-3. Templates.

Assembly instructions. Fixing screws.

#### Can be used in conjuction with:

External control 9401\*

External cylinder 859000857/9

Rods and covers 9410030\* for doors mm 3400.

Electric striker 56800\*0

Keeps 94100\*

Kit of thermoexpanding gaskets 94000030

Painted grey	9466020304	В	1	-	1	YES
Painted white	9466020404	С	1	-	1	YES
Painted black	9466020504	В	1	-	1	YES

#### **Accessories**



Painted rods and covers for "Pad". For doors with a maximum heigth of mm 3400.

One keep for two wings, without spacers. Cap for bar lateral latch.

Painted grey	94100303	В	5	-	5	YES
Painted white	94100304	В	5	-	5	YES
Painted black	94100305	Α	5	-	5	YES

